

## 

Please refer to the link given below to understand how to attempt comprehensions.

https://woutu.be/8CMeU\_5eWtw


Parents are requested to help their wards to do the following given reading comprehensions in their English notebook itself.

#### Spot

Spot is an ox. Spot is in a box. Spot has his socks on top of the box.

- 1. Spot is in a \_\_\_\_\_
- socks
- $\bigcirc$ box
- $\bigcirc$ ox
- 2. Spot is an \_\_\_\_\_
- $\bigcirc$ ox
- Obox
- Osocks

3. Draw and Color



#### Ned's Pet

Ned has a pet. His pet is wet. Ned's pet is on a bed. The bed is red.

- 1. The bed is \_\_\_\_\_\_
- Ored
- Opet
- ONed
- 2. His pet is \_\_\_\_\_
- Ored
- ○wet
- Obed

Draw and Color





## PICTURE COMPREHENSION

Do the following picture comprehension in your notebook.



#### Look at the picture and fill in the blanks.


- 1. There is \_\_\_\_\_ girl. (one / two)
- 2. The tree is \_\_\_\_\_\_. (green / blue)
- 3. The girl is \_\_\_\_\_\_. (sad / happy)




#### Look at the picture and fill in the blanks.

- 1. This is a \_\_\_\_\_\_. (garden / market)
- 2. There are \_\_\_\_\_ flowers. ( two / four )
- 3. The birds are sitting \_\_\_\_\_ the tree. (on / in)

## Do the following in your English notebook





## CREATIVE MINDS

## **My Character**

Make a face mask of any animal or bird, which is your favourite or resembles your character.

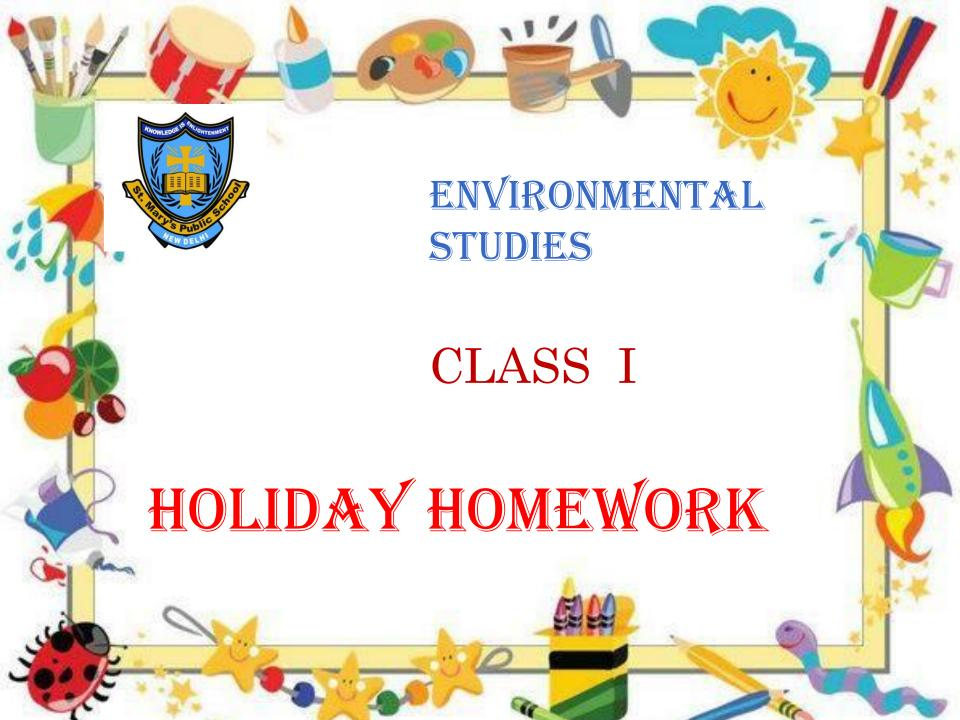
## Father's Day 21st June 2020

We all love fathers so much. So it's the time to express our love. Let us make him feel special by making an exclusive drink or dish for our real heroes. Children can make any one of the following items:-

a) lemonade b) mango shake c) oreo cake d) sandwich Click the picture of child while preparing and paste the picture in English notebook with its recipe.

## PRACTICE TIME

- > Complete pages 2 to 20 in your English cursive writing book. (If do not have book can do one page calligraphy daily in notebook.)
- Do page number 2, 3, 4,13 and 16 in your Assignment for Holidays book itself.
- Children love to watch and read stories and poems. Here is a list of few links which you can follow.
- https://www.familyfriendpoems.com/poems/children/funny/
- https://www.dltk-holidays.com/summer/mfield.htm
- https://youtu.be/4hw7RMN-e6w
- https://youtu.be/o8ZvTerQzfk





- > Read and learn chapter 1, 2 and 3 thoroughly.
- ➤ Write the names of five activities that you do to help your parents in your notebook.
- ➤ Do worksheet 1 from social studies (page no.2) and worksheet 10 and 11 from science(page no. 11 and 12) in your holiday assignment book.
- ➤ Learn and write 10 good manners in your notebook.



## CREATIVE MINDS

#### WORLD ENVIRONMENT DAY- JUNE 5

\* Activity no. 1- make a paper bag using newspaper and waste material.

Activity no. 2- Paste a leaf in your EVS notebook. Now, try to give it a shape of a bird by making its tail, wings, beak etc

Check the tutorial video link:

Check the tutorial video link:

https://youtu.be/ Z3ubBEKRic

https://youtu.be/H8NrS6V0N6I

## **ASSIGNMENT**

You have to do this assignment in your EVS notebook and marks will be given for same.

Q1. Define sense organs.

Ans. Sense organs are that part of our body which helps us to see, smell, hear, taste or feel.

Q2. How many sense organs are there? Name them.

Ans. There are five sense organs.

- > Eyes
- > Ears
- > Nose
- > Tongue
- > Skin

Q3. Which body part helps us to walk? Ans. Legs

Q4. Which body part helps us to write? Ans. Hands

Q5. Fill in the blanks:  (i) I have hair. [ long/ short]  (ii) I have two eyes. [ three/ two]		
Q6. Write true or false:  (i) I kick with my nose  (ii) I hear with my ears	<u>false</u> <u>true</u>	
Q7. Rearrange the letters to ma (i) o o f t <u>foot</u> (iii) a h d n <u>hand</u>	nke a meaningful w (ii) escht <u>ch</u> (iv) ongteu	<u>est</u>
Q8. Draw, name and colour any 3 sense organs.		
Q9. Write five lines on myself.		








## Holiday Home work

MATHEMATICS











## **Fun Activities**

- Draw the calendar of the month in which your
   birthday falls, highlighting your birth date.
  - Find something in your house that is longer than your shoes and something that is shorter than your shoes and try to draw in your notebook.

#### Note:

- 1) Do both the fun activities on A4 size pastel sheets.
- 2) Those who have purchased the books can practice unit-1, 2, 3 and 4 in the books itself.





## Assignment

1) Fill in the missing numbers.

8


9

10

12

14.

2) Circle the smaller tree.





3) Write the numeral of eight.

4) What is the ordinal number of 2.

5) One more than 8 is \_\_\_\_\_\_.

6) Write the number names for the following:

12 - \_\_\_\_\_

7 -\_\_\_\_

7) Put > or <

18 14

6

8) Add:

3 + 4 =

7 + 2 =

9) What comes before and after:

\_\_\_\_\_ 8

15 \_\_\_\_\_

\_\_\_\_\_ 17

11 \_\_\_\_\_

10) Add:

ב

+ 4

9

0

11) Write table of 2.



\*\*\*\*\*



## **再程了**— 1

# हिन्दी ग्रीष्मावकाश गृह कार्य एवं कार्यपन्न

निर्देश- ग्रीष्मावकाश कार्य और कार्यपत्रक हिन्दी कॉपी में साफ तथा सुन्दर लेख में करें। कार्यपत्रक के अंक दिए जाएंगे।



- 1. हिन्दी सुलेख का पृष्ठ 1 से 20 तक पूरा करें।
- 2. स्वर और व्यंजन का लिखित रूप से दस बार अभ्यास करें।
- 3. 'आ' और 'इ' की मात्रा से संबंधित शरीर के अंगों के नाम लिखो।
- 4. HOLIDAY ASSIGNMENT BOOK पुस्तक में दिए गए कार्यपत्रक 2 और 3 को पूरा करें।



## कार्यपत्रक

1. अमन काम झटपट कर। टब भर कर रख। अब यह कलश पकड़। बहस मत कर। टमटम पर चढ़कर पनघट चल। कलश भर कर घर चल। नटखट मत बन। गरदन मत झटक। छत पर चल कसरत कर। अब शरबत चख। मनन अचकन पहन। बरगद पर मत चढ़। यह कमल पकड़। बतख मत पकड़।

वर्णों को जोड़कर ऊपर दिए गए वाक्यों को पढ़िए व इनमें से दो, तीन और चार अक्षर के शब्द के अलग करके लिखिए।

2. दिए गए उदाहरण के अनुसार बीस शब्दों की अंताक्षरी बनायें। उदाहरण- रथ थरमस सरकस सात





- ➤ Read 'Grandfather's Parrot' (story) from your Living Values book (Moral Science).
- ➤ Write 10 healthy food habits on A4 size sheet.
- Cover your Moral Science notebook nicely and write one moral value on its cover.





## GENERAL KNOWLEDGE CLASS –I HOLIDAY HOMEWORK



Dear students,
Have a restful summer and enjoy some good books. Hoping your summer includes lots of family time, laughter and fabulous memories. We wish you all a safe and fun summer.

- 1. Write the names of different means of transport that you have seen.
- 2. Paste and label the famous monuments that you have visited in Delhi.
- 3. Paste and label the following
  - a) National animal of India
  - b) National bird of India
  - c) National flower of India
  - d) National fruit of India

NOTE - Do the work in G.K notebook.

